Numerical Ship and Offshore Hydrodynamics Prof. Ranadev Datta Department of Ocean Engineering and Naval Architecture Indian Institute of Technology, Kharagpur

Lecture - 35 Numerical Computation of IRF Based Method (Contd.)

Hello. Welcome to my Numerical Ship and Offshore Hydrodynamics. Today is the lecture 35. So, today is the last lecture of this particular topic. So, today what we are going to show you that MATLAB code that actually I have prepared to show you that how I can get the response of the I mean of the vessel, ok.

(Refer Slide Time: 00:29)



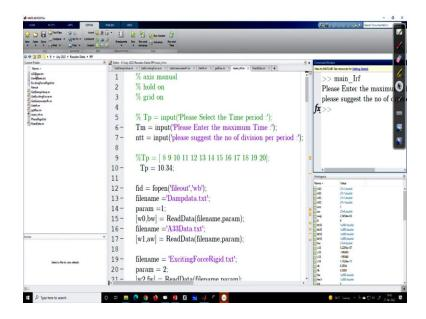
So, actually I got some input, it is a rectangular bar. So, I we have some frequency domain data for that. So, I am taking those data for my input parameters, and then we run the code and will show that how does that the b tau that function should look like, ok and then how the response will get through this. So, all this discussion we are going to have today, ok. And this is the keyword that we have to use to get this lecture, ok.

(Refer Slide Time: 01:15)



So, further, let us not waste any time and let us just jump into the code.

(Refer Slide Time: 01:28)



Now, here initially, here you can see that I am using as I said in last class that maximum time step what is the time step that I asked, and also please suggest the number of divisions per period. So, this is the value you need to enter, right when you run the code. Then, I have those data over here. Now, you can see this is the list of this added mass data.

(Refer Slide Time: 02:05)

Coan Save . Canpare		
Ind Second Second	(D) ARCHYDATS	
Folder Name =	8 Store U.J. 2022 Amade South SEATORIST Gettanglisham X. SefectingSource: V. SefectingSouth X. Sefface: V. and Mar. X. ReadDean: V. Allinabet	Conversed Window New to MULTLAST See securces for Getting Sector.
Utility and Article State Stat	1 27 2 1.57075 23976513 2179.4698 1150.8946 8181129750 3 1.2566 19710165.75 1863.43155 2092.507775 882872150 4 1.047166667 30082192 2840.046425 654.81469 75383645 5 0.897571429 24724230 122.97499 -330.91469 621905423 6 0.785375 22211309.25 64.55966 1526.0956 972732687 7 0.69811111 23339829.25 1216.8103 512.8572125 11934522 8 0.6232 2572746.174149.0101875 2061.5531 1091223750 9 0.571181818 32618134.25 2064.371525 1807.207225 1148	<pre>>> main_Irf Please Enter the maximu, please suggest the no of of fx >> \$\$ \$\$ \$\$ \$\$ \$\$ \$\$ \$\$ \$\$ \$\$ \$\$ \$\$ \$\$ \$</pre>
	10 0.523583333 33647890.25 1406.633125 -3088.0544 11119200	
	11 0.483307692 33198448.25 2158.206175 -2098.9663 10845832	2000 Nore a Take
	12 0.448785714 32381974.25 1558.755425 -2303.74695 1065229.	A35 251 death
	13 0.418866667 31290574.75 2170.63635 -1241.7506 10461662	2500 AND
	14 0.3926875 31003656.75 2888.94405 -355.4893725 10415	927000
	15 0.369588235 30538552.75 487.7340525 -2849.6271 10342578	
	16 0.349055556 30193353.25 612.210155 -2039.9796 10286756	5500
net (Text Decument)	17 0.330684211 29939112.25 1203.066075 -1837.721475 1024	324935(1005 1000 Could and a 1000 Could
	18 0.31415 29752183 1216.903575 -1757.761225 102086023	
No details available	19 0.299190476 29614669 1653.51975 -1399.339225 10180	1519350 dil 19940
Inc often everyor	2.0 0.285590909 29513132 5 2020 950475 -997 9222675 10157	7364600
	21 0.273173913 29437897 5 2405 82055 -866 00159 10137996	1200 double

So, here this code is not single degrees of freedom, it is in fact, coupled heave and pitch data. So, we have the list of data for that.

(Refer Slide Time: 02:26)

nt work	Bu Berkowij		
+ 👔 📰 🔜 + E. + July 2022 + Ranades-Datta + H nt Folder	🛞 📝 Error - E. July 2022 Annales Data #F Designation	e x	Conneard Window
Name -	📫 Setischepforsen X Setiennastellum X Setien X geflasm X manjetin X Raadbatam X AllDatate	I Dempletatut II +	New to MAILAR? See resources for <u>Setting Stated</u>
A33Dvta.txt Dervpditik.txt	1 27	*	>> main Irf
ExclingForceRigid.tot Neout	2 1.57075 1494071.801 907.8470686 286.1289902 9389	7340.01	Please Enter the maximu
GetDungitatue.m GetLuctingForce.m	3 1 2566 4183528 105 - 1970 684846 - 4521 579234	868110131.5	
GetConcenterPr.m. GetConcenterPr.m.			please suggest the no of o
getkee m main lifem			<i>f</i> x;>>
PhaseRept Int ReadDate.m	5 0.897571429 294100.561 -1169.301417 -492.5980		
AND ALL A	6 0.785375 2937710.247 643.230505 -712.0460069	3967825199	
	7 0.698111111 5772489.67 400.0719134 -2395.103964	2066747438	
	8 0.6283 6180684.235 378.689741 -1832.560694 86	9479033 8	
	9 0 571181818 4281747 094 477 2090891 -1247 15331	362668315.6	
		153520386.2	
			4
	11 0.483307692 1092443.298 183.9582654 -223.4229459		Wolkspace Name - Value
	12 0.448785714 476285.4067 105.6826428 -23.6482452	29323906.3	A33 Zhit double A33 Zhit double
	13 0.4188666667 114395.0952 33.30972085 -74.70847644	9278817.126	ASS 201 double ASS 201 double ASS 201 double
	14 0.3926875 61342 47913 20 95105324 -7 357290607	6110910.692	are 1
	15 0.369588235 12948.55875 14.64044979 42.85411531	2862788 735	11 sup 25854e-00
	16 0.349055556 265.3958843 6.435295033 34.92813674		1200 Apuble
Mary Certification		1000000.000	1453 tulto double
		3 645345.6798	1405 1x200 dexiste Ber 21nd dexiste
			11 €33 52295e=07 12 €35 -198040
No details mailable	19 0.299190476 20581.79583 1.623017275 -1.521592227	143626.614	-199540
	20 0.285590909 29099.16567 -1.951427617 -60.35509	489 65417.22	a 12554 m 4,000
	21 0 273173913 36070 88808 4 821110146 14 86373	51 98597 69893 -	fex 5x200 double

(Refer Slide Time: 02:32)

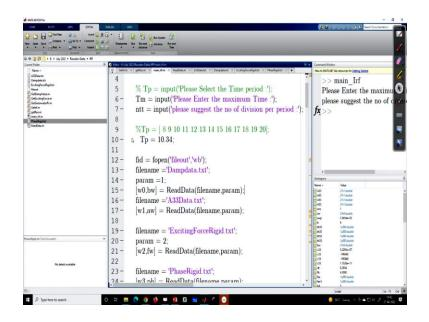
See Games · Glass · Connert		
23 🔒 + E + July 2022 + Ranaden Datta + IFF er e = Falant	🔮 Getloemutelnim X Gettim X getloom X manjitim X RealDeam X AllDeabit X Dampdeabit X faching/everlipidati X +	Conversard Window New to MURLAPT See resources for <u>Setting Stated</u>
dana Wandapida Ngalakan Sangdanan Man Ma Ma Ma Ma Ma Ma Ma Ma Ma Ma Ma Ma Ma	1 27 2 1.57075 1278015.305 13373812.55 3 1.2566 2484539.341 38704329.23 4 1.047166667 1304843.491 11582618.29 5 0.897571429 1079305.115 107223243.1 6 0.755375 3544978.941 147317157.4 7 0.698111111 5876805.151 130739994.4 8 0.6283 7059095.957 103770676.1 9 0.571181818 6738414.022 79572783.4	>> main_lrf Please Enter the maximu please suggest the no of a fx >>
	10 0.523583333 5612395.639 60041325.58 11 0.483307692 4350791.855 45009756.54 12 0.448785714 3208227.348 33701236.17 13 0.418866667 1802730.948 21890154.41 14 0.3926875 1408465.702 18974060.77 15 0.369588235 711665.0461 14263116.49 16 0.349055556 1183433.5003 10714648.07	Marrier Valet 2010 - Valet 2010 - Official 2010 - Offi
Niged that (Yeard Document) Nige defaults a walkable	17 0.330684211 390488.5264 8029277.886 18 0.31415 580552.0513 5978639.352 19 0.299190476 1213655.986 4404137.836 20 0.285590909 1549272 292.3185700.872	1005 Intil Constant 1005 Intil Constant 100 Intil Constant 100 Intil Constant 101 2.25 dyne#1 101

(Refer Slide Time: 02:39)

nitet A.CT. 1995 EDECA	vevi - et	Caret Courrectation
Com Save Carpav - Glaste - Conner	Land Instant	
* * Hat * And * Indet		and the second se
🕨 🛐 📒 + E + July 2022 + Ranados Datta + IRF	A Loss (10.4) 707 Annual Annual Providence	
nt Folder Name =	 Settine E.U.y. SIZE Acades Catal SEP have highers Gettine = gettion =: mon M.m. :: Resolution =: All Details :: Deep details :: Excludionalization :: Prestigation :: + 	K Conversard Window New to MARLARY See resources for <u>Getting Started</u>
A330utu.tet Ownedete.tet	1 27	>> main Irf
ExclingForceRigid.tet Next	2 1.57075 -166.4409 -105.8059	Please Enter the maximu
GetDumpHalue.m GetDuctingForce.m	3 1.2566 -19.4227 101.1019	
Get Generate Pr.m. Get d.m.		please suggest the no of c
getkas.m main.id.m	4 1.047166667 16.26788 81.35059	<i>f</i> x >>
Prescriptor Tex Cata m	5 0.897571429 162.5362 -122.0843	
	6 0.785375 145.3569 -107.7796 I	
	7 0.698111111 145.7087 -99.96393	
	8 0.6283 154.006 -96.77019	
	9 0.571181818 163.521 -94 57963	
	10 0.523583333 170.491 -93.53157	
	11 0.483307692 174.7558 -92.54301	4 Wokyace
	12 0.448785714 177.2178 -91.83249	None - Value
		A30 Zhi tautie A35 Zhi tautie
	13 0.418866667 179.0762 -91.1335	ASS 27h1 double 435 27h1 double
	14 0.3926875 179.4193 -90.96937	and 1 any 25st double
	15 0.369588235 179.8751 -90.72253	25454e-00 10 b 4
	16 0.349055556 -179.8365 -90.54581	1430 daubie 1433 1420 daubie
Right fait (Text Occurrent)	* 17 0.330684211 0.2451224 -90.40291	0453 Tu(00 double 0455 Tu(00 double
	18 0.31415 0.3128734 -90.3208	226 Bar 2264 double 226 cl3 5229 e-07
	19 0.299190476 0.3391186 -90.25278	125 - 198340 127 - 53 - 198340
No details mailable	20 0.285590909 0.341277 -90.20405	at c55 1.1526e-11 at 0.2554
		E fe 4.000
	21 0.273173913 0.3299468 -90.16674	v Hites 1000 dashir
D Type here to search	o = m 🕐 🧿 📦 🕶 😰 🖾 🐋 🧈 🖉 💽	plantestRe la 1 G

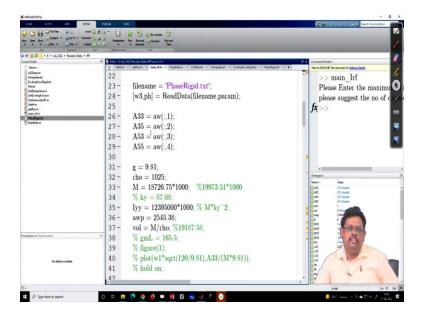
And also, we have this the damping data, ok. And then, you have the exciting force data, the frequency domain data, and also, we have the phase data. So, these are all are my input, right.

(Refer Slide Time: 02:49)



Now, here you can see that, of course, actually this also I should ask from the user, but. Here I am just writing it some Tp = 10.34 second. So, you can see here, it is the time period, I actually it is listed from 8 to 20 because we do not have much time to run all this frequency. If I run all this frequency then at the end we should get the RAO, right.

(Refer Slide Time: 03:27)

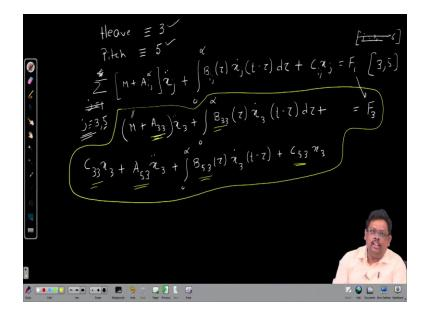


Now, here I just; so, initially is I am reading all this data that what is this damping data, the added mass data, the exciting force data, the phase, ok. And here I transferred into this *A33*, *A35*, *A53*, *A55*. Actually, you know if you solve this coupled equation of

motion, then you need all these 4 data because the heave, we have to, here we are not using the single degree of freedom equation of motion, we are using coupled equation of motions, ok.

So, let us see that when I say the coupled equation of motion that what actually I am talking about.

(Refer Slide Time: 04:12)



Now, here if you just because it is required to understand the code better way, here we have the coupled heave and pitch. So, we have heave and you can you make index the heave is 5, and then if you have the pitch, you can say the index of the pitch is 5. So, heave is 3 and pitch is 5. So, then how I can set the equation motion.

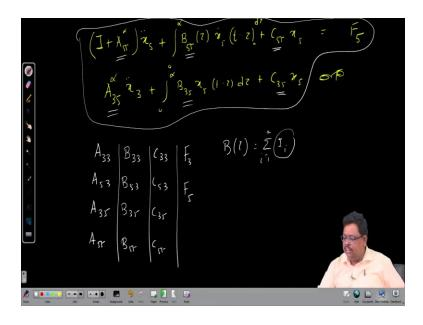
So, if you remember as I said it is $\sum_{j=1}^{6} \left[M + A_{ij}^{\infty} \right] \ddot{x}_{j} + \int_{0}^{\infty} B_{ij}(\tau) \dot{x}_{j}(\tau-\tau) + C_{ij}x_{j} = F_{i}, \text{ when i}$

also going for 1 to 6. So, this is my coupled equation of motion using IRF.

Now, here I am using only 3 and 5. So, if I put 3 and 5 how I can write it? Now, here in instead of j, this j having only two index which is 3 and 5, ok and then A 5 also having two index which is 3 and 5. So, let us solve for i equal to 3. So, the equation $\left(M + A_{33}\right)\ddot{x}_3 + \int_{0}^{\infty} B_{33}(\tau)\dot{x}_3(t-\tau)d\tau + = F_3.$

Now, I am doing 5. So, 5 actually here I do not write 5. So, it is, but it acts with this here. So, I write plus $A_{53}\ddot{x}_3 + \int_0^\infty B_{53}(\tau)\dot{x}_3(t-\tau) + C_{53}x_3$. Now, this is the, so this actually this equation of motion corresponding to heave. Now, you can see to get this equation you need A33, you need B33, you need C33, A53, B53, C53.

(Refer Slide Time: 07:28)



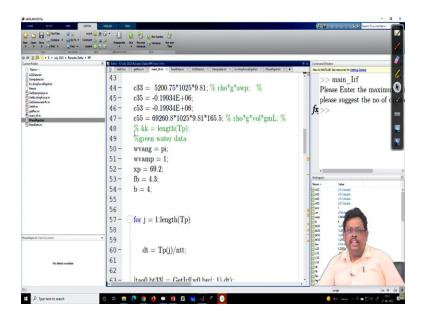
Similarly, if I do the same thing with respect to pitch, right, so then it should be I, because I indicate the that moment of inertia what this Iyy. $(I + A_{55}^{\infty})\ddot{x}_5 + \int_0^{\infty} B_{55}(\tau)\dot{x}_5(t-\tau)d\tau + C_{55}x_5 = F.$

So, first I did the 5, right and then now I am doing the for the 3. So, it should $A_{35}^{\infty}\ddot{x}_3 + \int_0^{\infty} B_{55}(\tau)\dot{x}_5(\tau-\tau)d\tau + C_{35}x_5 = F_5.$

Now, you can see if you want to solve this equation, if you want to solve this equation, there you have to have this *A55*, *B55*, *C55*, *A35*, *B35* and *C35*. So, then you have you need 4 data, one is *A33*, then *A53*, then *A35* and *A55*. And similarly for the B also you need *B33*, *B53*, *B35* and *B55*. Similarly, you need *C33*, *C53*, *C35* and *C55*. And similarly, you need F_3 and F_5 . So, these are the data that you required from your vomit, right, ok.

Now, let us coming back over here. Now, here, now that is why that is why you can see here I have this 4 data A33, A35, A53, A55 and similarly I also the B. Now, here I use g = 9.81, $\rho = 1025$ kg per meter cube, M is the mass, it is $I \times 1000$ because it was earlier it was in tons, so I need to change to kg. So, all this is their water plane area I calculated. So, volume I get $\frac{m}{\rho}$.

(Refer Slide Time: 10:30)



And then we have this the C33, and then this we have the C35 as I said, we have C53 as I said, and then we have C55. These 4 already it is my input. So, you can see here, and of course, is *Iyy* also it is also input, ok and water plane area, this volume, all these are the input values, right.

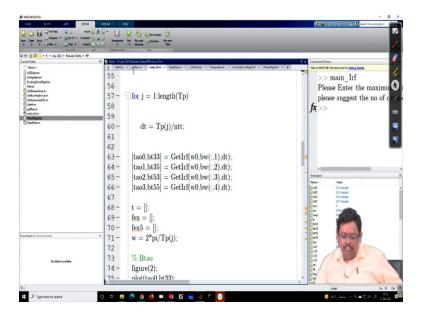
So, wave angle, heading angle, that I missed that time. So, it is π , so it is a head waves and also, I am using this wave amplitude is equal to 1. Now, this actually xp, fb, b, right now it is not required because this code is actually telling you that what is the advantage of writing this time domain code. That definitely we are going to discuss after this, end of this class here. This is required to you know taking the effect of the green water into the IRF code. So, that is basically the advantage.

In frequency domain code, everything is assumed to be harmonic. But you know the green water loading or the slamming, these are not the harmonic phenomena, right. So,

you have to solve you have to have a time domain code where actually you can incorporate this green water effect or this slamming effect.

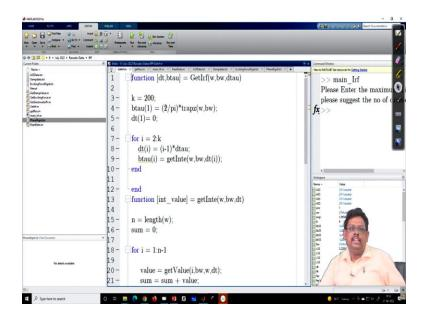
These things actually discuss at the end of this course. So, I am I do not want to discuss right now. But you know these 3 parameters required to you know estimate that also. So, here this code is written that including the motion and taking care the green water effect on the motion, ok.

(Refer Slide Time: 12:15)



Now, here you can see that this entity that I ask as the input, so I just select this dt as that. Now, here this is how I can calculate that, IRF, ok. So, I just called, it is a function. So, it gives you know this $B(\omega)$ data, I am giving, for each mode I am giving this Δt , so because that is required, right. And then I just calculate this, this $B(\tau)$, so $B(\tau)$ 33, $B(\tau)$ 35. So, these are my output.

(Refer Slide Time: 12:53)



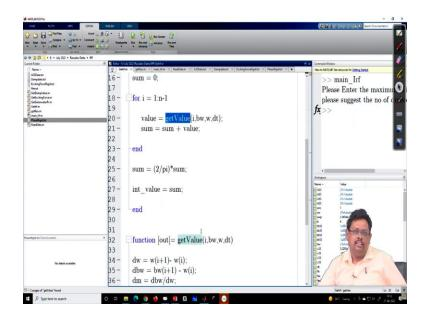
So, now if I look into this GetIrf this code, you can see at t equal to 0, I am using the trapezoidal rule. And then, here as I mentioned the previously when you write the code, this code should be written very neatly. I mean we do not need to write because if some unknown person will see your code, he should able to understand.

So, I really did not use any MATLAB feature as such here. I am writing everything from the scratch, so that you can understand better way because I hope that not MATLAB if you want to do in industry level writing. So, you have to write the code in C, C++, C# sharp in this language. So, better write in little bit structured way and neatly.

Now, here I actually if you look at this code, I really do not use very big code. I just used very small cluster. So, here you can see I call another function, this get integral, right. So, this function get integral is calculating this integral value at each time. Now, you see that this is get integral is nothing, but as I mentioned in your in our lecture which is just tell you like we have solved this $B(\tau) = \sum_{i=1}^{n} I_i$. So, this I_i is nothing but that function

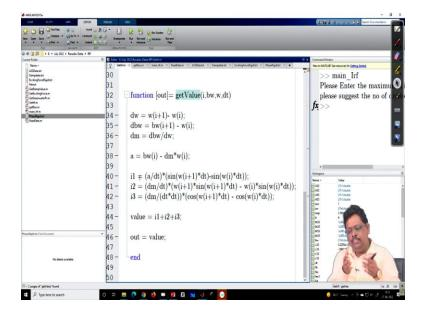
which is great, that is written over there, ok.

(Refer Slide Time: 14:41)



So, now let us see that what is written here. Now, you can see here also I again the value again I just passed another function, right. So, this value, this entire thing will do the process and finally, I multiply by that 2/pi, right.

(Refer Slide Time: 14:57)

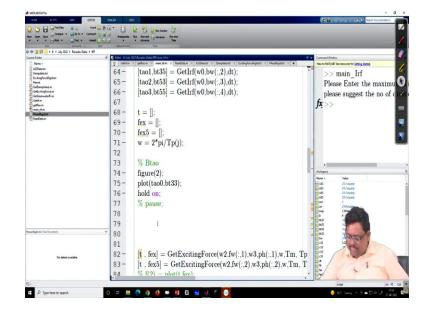


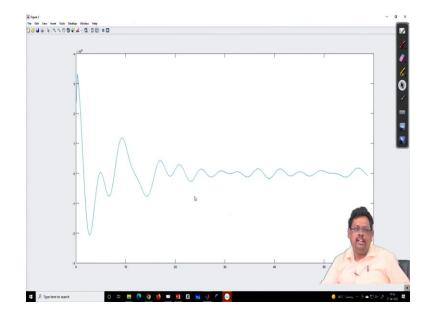
Now, here you can see this value I calculate here, right. So, you can see that $d(\omega)$ I calculate, then this $db(\omega)$ is nothing but the db and then this is the slope dm and this is the constant a. And then I have, you remember in my last class if you, last to last class I

think I there you can have 3 integrals. So, here I just calculate 3 integrals, I just add it and just returned it, right.

So, you can see that writing this code, if you write in small part and then it is really if some unknown people looking at your code, really he will understand what actually you have done in your code. So, here I call all these $B(\tau)$ values and then this ω that is my that is my input because I just input here the time period, right. If you remember, my input is not frequency, my input was the time period here. So, I need to change that to frequency because it is a $\cos(\omega t)$ is the thing, right.

(Refer Slide Time: 16:18)





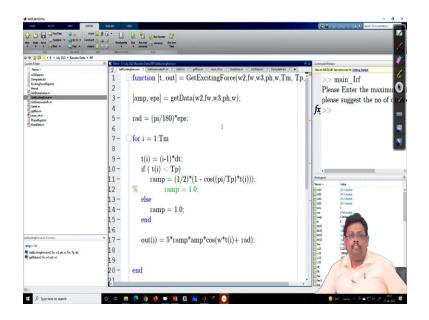
So, now here after, ok after making this omega, I just the, here I just give a plot of B33. So, here already I have plotted this value of B33 if you look at it. Now, you can see that this plot it going to 0, right. Like as the time progress, it started with a very high values and then it starts oscillating and then it is actually going to 0 almost, right.

(Refer Slide Time: 16:48)

🖌 MARLAS RODTS		- 0 X
HEART PLOTS APPS COPOR	Adular ver	A Hand Color of Convertation
😔 😋 🖥 🖓 metten 😪 🔬 ere	· 🛛 # 🕄 😥 😤 (parters 🖉	M
New Open Save	Bradports Run Run and Advance Run and	/
TLE MADE	Dr BEAVONS NA	and the second se
🗢 🕈 🛐 🧧 + E + July 2022 + Ranades Datta + 85		
Current Folder	Setter E UAV 2027 Acode Mate Alfrede Mate Alfred Man Hanne Ha	x Conversed Window volupitet × Pacelipitet × + New to Millial? Service to Cettes Series
A330va.brt		
Compdeta.txt ExcitingForceRigid.txt	73 % Btao	>> main Irf
Reput	74 – figure(2);	Please Enter the maximu
GetDungilalue.m	75 - plot(tao0,bt33);	
Get Consumator Pr.m.	Free (construction)	please suggest the no of crizin
Getten getkasm	76- hold on;	fx >>
Providen	77 % pause;	2.000 E
EastData.m	78	
	79	
	80	
	81	
	82 - [t, fex] = GetExcitingForce(w2,fw(:,1),	w3.ph(:,1),w.Tm, Tp
	83- [t, fex5] = GetExcitingForce(w2,fw(:,2)	w3 ph(: 2) w Tm T
	84 $\%$ f(2) = plot(t,fex);	Name - Value
	85 % pause;	A23 254 daubte A33 254 daubte
		A33 2741 double
	86	E av Did dable
	87 - ft = [];	25/54-0 0 4
	88 - x3 = [];	= = w13 5-000
PhaseRight.ht (Teir Occurrent)	* 89 - v3 = [];	
	90 - x5 = [];	an 12296-
	91 - v5 = ;	
No detait available	92 - grPr = [];	Ba
	$r^{0.3-}$ $r^{3/1)-0}$	y tei
,O Type here to search	o 🛎 📠 🙋 🧕 📦 🖷 😰 🖾 🔜 🥑 🔎 🚺	🥥 3600 Sunny ∧ Ö 🛥 🖓 dr 🖉 1952 💀

And then, here I just this use the external force, I just called another function get external force. So, then I have this code get, yes. So, let me show you that get exciting force.

(Refer Slide Time: 17:06)



So, this is the function. So, I just changes this the radian from the pi and then I have this data. And here you see that I am using the ramp function, right, is it not. So, and then I generate this ramp function over here, ok.

(Refer Slide Time: 17:46)

 MUTLAS (2015) 		- 0 ×
NEAT PLOTS AREA CONTRA		C C C Seech Documentation
Conser - Clarte Conser		······································
* * • • • • • • • • • • • • • • • • • •	De Barros An Rord Galaco Tre	1
🗢 🔶 🕃 📕 🔒 E + July 2022 + Ranadeo Datta + IRF		A
Current Folder	 	
A33Durant Comparation Exciting/forceFigidant Fleent Companyation on	$ \begin{array}{c} 2 \\ 0 \\ 0 \\ 0 \\ 0 \\ 1 \\ 1 \\ 0 \\ 0 \\ 1 \\ 1$	>> main_Irf Please Enter the maximu
Getlactingforem GetGerenatoFran GetMan getBasm Tana, Jón	20 - end 21	please suggest the no of city's fx:>>
Proofigiliti Mastbitum	22 - end 23	
	24 [function [data,data1] = getData(w2,fw. <mark>w3</mark> .ph.w) 25 26 k = 1:	_
	$27 - \Box$ while (w2(k) <w)< td=""><td>C Interest I</td></w)<>	C Interest I
	28 29 - k = k+1; 30	Name Value AD 201 floating ADS 201 floating
	31 – – end 32	ev 254 646 hop 2,5556 b 4 h03 h03
GettainingForce.m (Tunction)	$33 - data = fw(k-1) + ((fw(k)-fw(k-1))/(w2(k)-w2(k-1)))^*(w-w2(k-1)))$	HIS 10 - 10 - 10 - 10 - 10 - 10 - 10 - 10
$\label{eq:alpha} \begin{array}{l} \operatorname{comp} u = 1,0,\\ \hline 0, \operatorname{definition}(g(u,c)(u,c),h_{1},u) \neq h_{1}, u_{1}, h_{2}, d) \\ \hline 0, \operatorname{gen}(h(u,u),c,h_{1},u) \neq h_{1}, u) \end{array}$	$\begin{array}{llllllllllllllllllllllllllllllllllll$	
	37 - end	fer for the second seco
m-)	C. A Company of the second sec	Juney
P Type here to search	o = 🖪 🕐 🧿 🏟 🕶 💴 🖾 😖 🤳 🖉 💽	🥥 387 Surry ∧ Ō ♠ ဤ & 🖉 298 302 🗟

And then, this is the function, this gets, ok. So, I understand this get data that function, it will be actually try to find out that force, that the linear interpolation I am talking about, right. So, this is the linear interpolation, ok. So, this is how actually I give the exciting force.

Now, again coming back to the main code. So, if you write the small function like this, so then people will understand actually what actually, how you are logically approached to the solution, ok.

(Refer Slide Time: 18:13)

PLE INFORT	Dr BOWTONS NA	
 I + + y = 1 + y =	$\label{eq:constraint} \begin{array}{ c c c c c c c c c c c c c c c c c c c$	>> main_Irf Please Enter the maximu please suggest the no of or fr >>
Gettenberghersen, franzen annyn 12 © Getechergherselez, franz fan Ig. 40 © getecherge fan nit get, wi	100 - for i = 1:Tm-1 101 102 103 104 - temp33 = GetDampValue(bt33, tao0, v3.i,dt); 105 - temp35 = GetDampValue(bt35, tao0, v5.i,dt);	

Now, these are something that the parameter I define because my ultimate aim to get x3, v3, x5 and v5, right.

(Refer Slide Time: 18:25)

🗣 🛐 📴 📕 + E. + July 2022 + Ranades Datta + 1		
ent Folder Name =	 Enter E.M. 2007 Annote Outer Dimonyline Gefündigterum II: Gefünsunderlich II: Gefünste II: gefünste II: manyline II: Readition II: AllDatate II: Dempirate II: + 	Convexant Illindow New 10 MULLAR See resources for Setting Stated.
Allbrusse Dergelasset Dergelasset Recta Gebergrücken Gebergrücken Gebergrücken Getoenwachten Getoenwachten Getoenwachten	97 - grPr(1) = 0; 98 - 99 - 0; 100 - 0; for $i = 1:Tm-1$	>> main_Irf Please Enter the maximu please suggest the no of o fx >>
man jitm Prasfigilat JeetOnum	101 102 103	
	104 - temp33 = GetDarhpValue(bt33, tao0, v3,i,dt); 105 - temp35 = GetDarnpValue(bt35, tao0, v5,i,dt); 106 - temp53 = GetDarnpValue(bt53, tao0, v3,i,dt);	•
	107 - temp55 = GetDampValue(bt55, tao0, v5,i,dt); 108 109 110	Worksport Norte = Value 443 201 Essaire 445 201 Essaire 445 201 Essaire 445 201 Essaire 445 201 Essaire 445 201 Essaire 446 201 Essaire 446 201 Essaire 447 Essaire
	$\begin{array}{llllllllllllllllllllllllllllllllllll$	3 - b 2558- 0 4 0 4 0 5 0 5 0 5 0 5 0 5 0 5 0 5 0 5
illegf orse m (Tuncler)	$x_3(i+1) = x_3(i) + v_3(i)^*dt;$	
us 1.0; atlancingForce(m2, fm, m3, ph, m, Tm, Tp, dt) atData(m2, fm, m3, ph, m)	114 115 - $ft5(i) = fex5(i) + A55(length(A33))^*w^2^*x5(i) - temp5$	H dl 522%
	$v_{5(i+1)} = v_{5(i)} + (ft_{5(i)}/Iyy)^*dt;$	

So, now here the time marching algorithm starts. And then, you can see here, I am asking for the get damp data. Get damp data is nothing but as I said the function. So, here I am

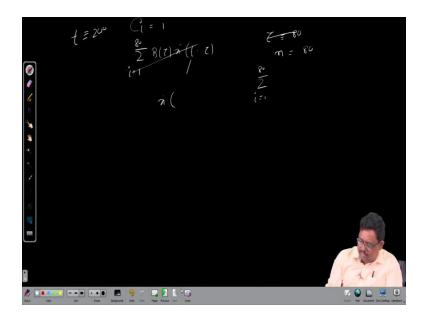
as asking this b3 $b(\tau)$ values and then this v3 the velocity, and then present time say i, and also dt.

(Refer Slide Time: 18:55)

The new Contents		
sider arre -	3 A terr Lidy 2024 Anotes Sets 24 SetSurg Lide to 2 SetSurg Salar = SetSurg Salar = SetSurg Solar = SetSurg Lide to = SetSurg = SetS	Command Window Command Window New to MM/LABT See resources for Cetting Started.
Dibaste verglenstögstat eret debegrännen debegrännen debegrännen debegrännen debegrännen an, Min sachten abben	$ \begin{array}{c c c c c c c c c c c c c c c c c c c $	>> main_lif Please Enter the maxim please suggest the no of fx >>
	9 10 - sum = 0; 11 12 - \Box for k = 1:mb-1	 Notes × Note × Notes × Notes × Notes × Notes ×
	1.3 1.4 - sum = sum + bt33(k)*v(i-k)*dt; 1.5	ASS 251 double ASS 2751 double men 1 are 2514 double mog 25454e1
lean the Cardens	16 - end 17	
langilalantht)), tao, v. i, dt	18 - out = sum; 19 20 21	be (1) 2020 (1) 2020 (2)

So, let us see that the get damp value here. Now, you see I just really do nothing. I just simply using the trapezoidal here, right. I did not do anything. But here is the catch is that size because you see here in your, if you able to you know just only one thing you need to remember with this code that you have to be little bit careful because your summation is here, yours.

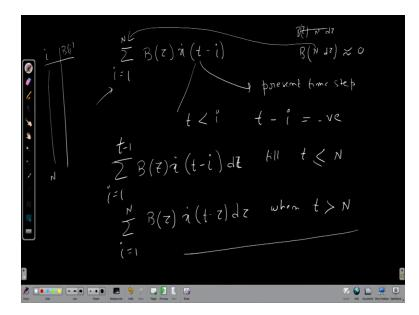
(Refer Slide Time: 19:21)



If you do the trapezoidal your summation is $B(\tau)\dot{x}(t-\tau)$. Now, τ is having let us say some 80-step let us take, I mean that n, n; that means, you know n is let us say your 80 second because your summation then runs from i =1 to 80. Because remember that $B(\tau)$ that time step your final time step it catches n = 80, let us see.

But now your t is let us say initially it is although, your total time frame t maybe you are doing for the 200 steps, but initially when your time marching algorithm starting from 1 in case of a MATLAB, it will 1. So, then x dot, if you now if you make here some i = 1 to 80 that is how to do the trapezoidal, ok. Let us do one thing, these two indices make it different, ok.

(Refer Slide Time: 20:40)



So, let us do one thing because this will confuse you. So, I am here in this particular function what I need to do? I do very simple thing I just add some i = 1 to some N. And this N, how I compute? This $N.\Delta t$ at this you know the $B(\tau)$, at you know B at that time $N.\Delta \tau$, at that time it is really approaches to 0.

So, in that way I can extract the value of N. So, I know that, that I need that this is my i versus B(i) and this actually I have this N data, so i = 1 to N, ok. Now, I need to sum this, $B(\tau)\dot{x}$. Now, I just write t minus i, just make the two-index different. So, I am summing over i and this is my present time step. Now, if this present time step t < i, so then after some time (t - i) become negative, and then your program will collapse, right.

So, we have to take care this part that, so that actually you should do $\sum_{i=1}^{t-1} B(\tau) \dot{x}(t-i) dt$.

This you need to do, right; till your $t \le N$, right. And then once t>N that time actually you can do $\sum_{i=1}^{N} B(\tau) \dot{x}(t-\tau) d\tau$ when t > N. So, this is the only catch. This is the only catch nothing more, ok.

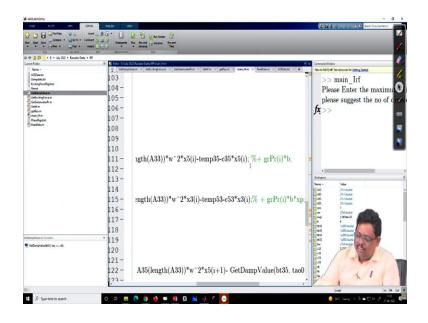
So, that is why if I look at here then you can see that; I have taken care of these things. So, mb is the size, this is the size of tau I find out, right. So, here I just do the sum. And if you look at it; this is let me, check actually that check may be before that. Yes, here if i is which is the present time step with the less than that size of size of tau, so mb becomes i. So, that means, here I just taken care that fact that what I told you.

This is what I told you here that it should be here, I just say that when it is less than N, so this should be 1 to (t-1). So, that is what actually here also in this code, the same thing I am I have done. So, if $i \le N$, then mb = i, otherwise mb equal to the size of the τ .

And then, I simply do this trapezoidal. It is called the one-point trapezoid rule. I did not do much. I did not use this conventional way. I just simply use this value b3 and then $(v_i - k)\Delta t$, ok. Very simple, very simple. I make it very simple, ok.

So, now again, let us go back now here, the main code here. Now here so, I have this damp data 33, 35, 53, 55, everything is there and after that I calculate the total f(t) as I said, right, ok.

(Refer Slide Time: 25:17)



So, I just writing. So, now, here you can see that right now, actually I am this green water pressure thing that actually, I right now I make it inactive. But in this right-hand side that is the fun part of using this IRF code. Whatever the non-linear force you want to add always you need you can add at the right-hand side of the total force, ok. So, this is how actually one should write.

So, this is the main advantage of writing this IRF based code. You can add all the nonlinear forces at the right-hand side.

(Refer Slide Time: 25:52)

🗢 🕥 💯 🔜 + E + July 2022 + Ranado-Datta	• SE	54 5	
arrest Folder		Anoto StateRoon H an State Sta	Command Window
Anne - Altria at Anne - Altria at Anne - Altria at Anne - Altria at Anne - Anne- Anne - Anne - Anne - Anne - Anne - Anne -	109 110 111 - 112 - 113 - 114 115 -	$\begin{array}{llllllllllllllllllllllllllllllllllll$	>> main_Irf Please Enter the maximu please suggest the no of o fx >>
	116 - 117 - 118 119 120 121 - 122 - 123 - 124 -	$\begin{split} & (x_{3}) = v_{3}(i) + (f_{5}(i))(I_{VY})^{*}dt; \\ & (x_{3})^{*}(i+1) = x_{3}(i) + v_{3}(i)^{*}dt; \\ & (x_{3})^{*}(i+1) = x_{3}(i) + v_{3}(i+1)(i+1) + t_{3}(i+1) + t_{3}($	Terrer Marcon Ma
dangklas in Fielder)	× 125		1005 Into Cashe
(Gellangüdueldel), las, c i d)	126 127 - 128 -	$\begin{array}{l} ft5c = fex5(i+1) + A55(length(A33))^*w^2 2^*x5(i+1) - Get \\ v5(i+1) = v5(i) + (ft5c/lyy)^*dt; \\ v5(i+1) - v5(i) + v5(i+1)^*dt \end{array}$	

So, then if it is a total force, then now, you can say next step it is the v3(i) by f by M d t. So, that you know is the Euler scheme. And then I did, I do that for the pitch mode also, right. Now, here what I do this, it is we discuss later on it is, actually it is one can say that predictor corrector scheme, right. So, here, let me explain it here. This is actually to make the code numerically more stable.

(Refer Slide Time: 26:36)

V(t+s+) $V(t+b+) = \frac{F(t+b+)}{b}bt + v$ --- --🗔 🛃 🔝 🔤

So, what we make that $t = t + \Delta t$ and then we get the $V(t + \Delta t) = \frac{F^T(t)}{M} \Delta t + V(t)$, right. And then I get actually $x(t + \Delta t) = V(t)\Delta t + x(t)$. So, this is how I am getting.

Now, this velocity at the next time step and then this displacement also in the next time step. So, with these two, again I recalculate my force at time. So, now, this is called the explicit scheme where actually I using this functional value at this point.

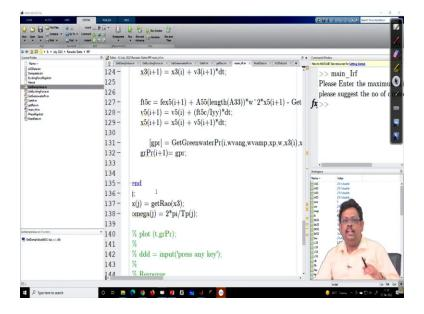
So, now, having getting this acceleration and then the velocity and the displacement in the next time step, I calculate the total force also in the next time step. So, everything I have, right, I have the value for $F(t - \Delta t) = F(t + \Delta t) + \omega^2 A^\infty x(t + \Delta t) - Cx(t + \Delta t) + \int_0^\tau B(\tau)$, here I am now I am I need to

calculate this integration, it is for the next time step where actually everything is same, the only thing that this v now I am putting this v have the information of $V(t + \Delta t)$. So, therefore, this function only needs to change. So, what I do is I calculate, I estimate the force in the next time step and now I am using

 $V(t + \Delta t) = \frac{F^{T}(t)}{M} \Delta t + V(t)$. So, this is now called the implicit scheme. So, then actually with making this small thing your code become little bit more stable, ok so, that is what I

(Refer Slide Time: 29:40)

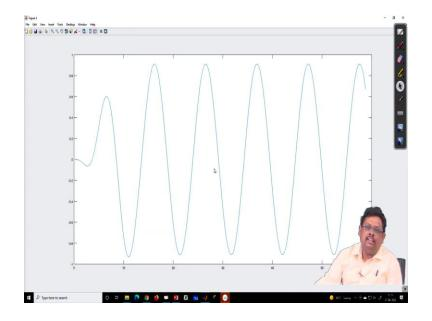
do over here.



if you use this; so, you can get here this ft, the next times I mean that is I calculate these two you can see that this (Refer Time: 29:48), now, again I send, I recalculate that total force in the next time step. And again, I am using the implicit scheme to get the velocity and the displacement, right. And then finally, again actually I again go back. So, here you can see this is how I can write the time marching algorithm, right.

So, again just very quickly let us go through again. Here it starts with (Tm-1) and then I calculate temp, I calculate the total force, the velocity, use the time marching algorithm to get the velocity displacement. Again, I calculate the force, next time steps, and use the implicit scheme to get it, and I calculate the green water because green water, ok let us not discuss this. And then I just plot this graph, ok.

(Refer Slide Time: 30:56)



So, let us see that how this graph looks like and how it comes, so I calculate here also. Now, you can see here. I can give very nice, very nice the response of the vessel. And it is very meaningful, it is you can see that it is very realistic, right, ok.

So, today, we have we have shown you the MATLAB code, and the numerical technique or that we actually I use to find out the response of the vessel. So, we stop this topic today. And from the next class we are going to start the Strip Theory.

Thank you.